

### Commercial Waste & Recycling 725 Independent Road, Oakland

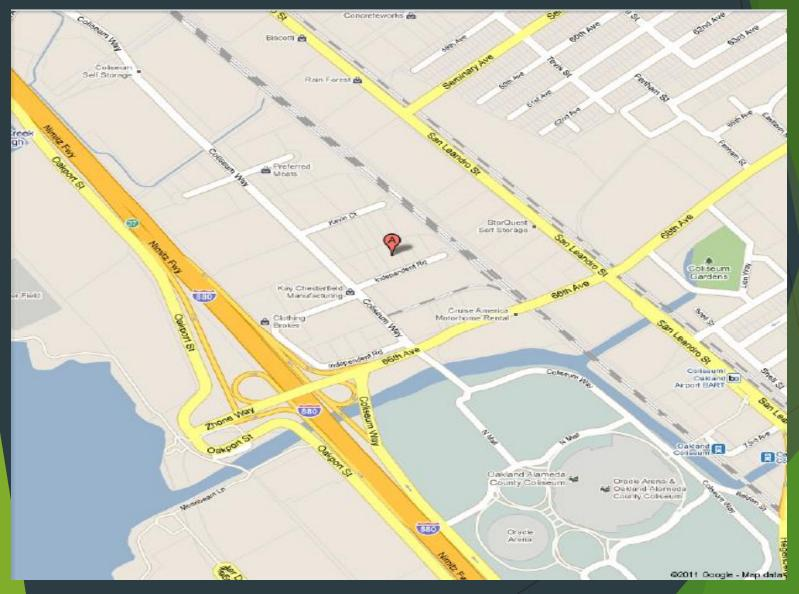
### Hours of Operation

**TRANSFER/PROCESSING FACILITY HOURS OF OPERATION** 


Receipt of Materials: 6 a.m.-6 p.m., Monday-Friday, Saturdays, 7:30 a.m.-4:30 p.m.

Transfer/Processing/Maintenance: 2 a.m.-11:59 p.m., Monday-Friday, Saturday-Sunday (as needed)

## SITE LOCATION




# AERIAL PHOTO OF SITE



## VEHICLES WEIGH IN ON SCALE






Load check of customer materials



Loads are floor sorted by hand and by equipment



Hand Sorting of CDI Debris on the tipping floor



Materials are placed into corresponding bunkers



Alternative Daily Cover Feedstock (left) and Residual Pile (right)



ADC Feedstock Pile




ADC - Alternative Daily Cover Pile



Asphalt Shingles, Sheet Rock, and other Inert Debris Bunkers



Inert debris pile



Foam pad materials



Metals sorted into roll off bin and sold to processor. Approx 1,000 ton year



Mattresses and box springs

Units processed YTD '14 - 1856 '15 - 2047




#### Green Waste & Wood Waste Material Processing

Processed on site and delivered off site for reuse - biofuel Inbound Green Waste processed Sept 2014-Aug 2015 - 14,196 tons Wood recovered from C&D Sept 2014-Aug 2015 - 2,565 tons



Clean Wood and Green Waste is Loaded into a slow speed shredder for size reduction



Crambo equipment processing wood and green material into biofuel



Processed Materials are Sent Out for Reuse to Facilities Such as Biofuel Power Plants



Biofuel is loaded into transfer trailers and then sent out to reuse facilities

### **Processing History**

(last 12 months through 9/1)

# C&D 35,789 tons Green Waste 14,196 tons



#### Facility Data for: Sep 2014 - Aug 2015

#### 12 Month Recycling Rate Average 76.37%

Materials	2014				2015							
	SEP	OCT	NOV	DEC	JAN	FEB	MAR	APR	MAY	JUN	JUL	AUG
Mixed C & D	<u>2,742.09</u>	4,016.32	2,340.59	2,772.96	3,202.75	2,819.40	3,230.12	2,966.80	3,009.86	3,719.84	4,076.65	3,634.13
TOTAL	2,742.09	4,016.32	2,340.59	2,772.96	3,202.75	2,819.40	3,230.12	2,966.80	3,009.86	3,719.84	4,076.65	3,634.13

#### **Outbound Materials**



### www.RecyclingCertification.org

### Commercial Waste & Recycling 725 Independent Road, Oakland

Joshua Fookes President 530-351-2508 cell josh@cwandr.com



# Questions?