

Zanker Recycling Operations



Zanker Road Landfill



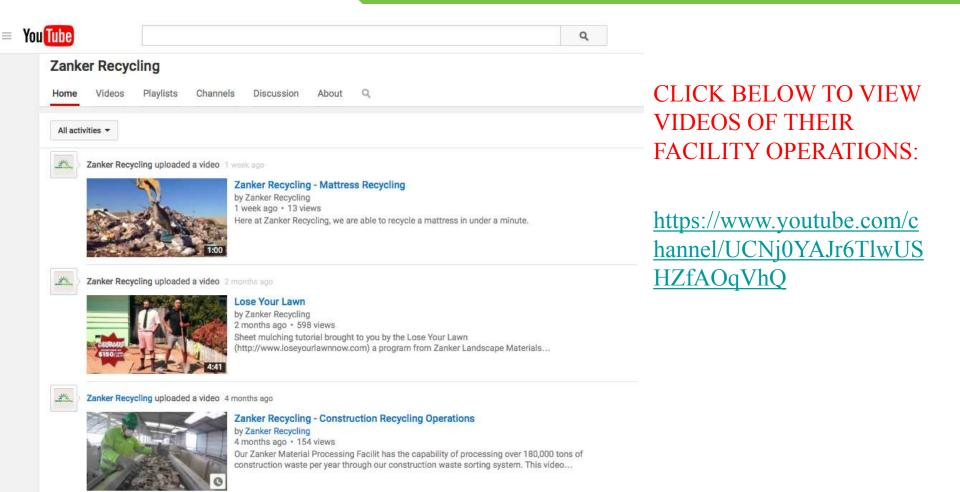
Zanker Materials Processing Facility





ZANKER RECYCLING


Operational Videos





ZANKER RECYCLING Wood Waste Recycling








ZANKER RECYCLING Concrete Recycling





ZANKER RECYCLING Asphalt Shingle Recycling





RCI Website – Sept 2015

Zanker Road Resource Management

675 Los Esteros Road San Jose, CA 95134 www.zankerrecycling.com Michael Gross 408-263-2384 michael@zankerrecycling.com

PROCESS/LINE	REVIEWED BY	12 MO REC RATE AVG W/ADC	12 MO REC RATE AVG WO/ADC	REPORTS
Demolition Processing Operation	Stephen Bantillo 10/17/2014	81.93%	76.58%	View Report Evaluation Report
C&D Recycling	Stephen Bantillo 10/17/2014	73.25%	61.35%	View Report Evaluation Report
Wood Waste / Yard Waste Recycling	Stephen Bantillo 09/06/2014	99.42%	99.42%	View Report Evaluation Report
Shingle Recycling	Stephen Bantillo 09/06/2014	78.12%	33.41%	View Report Evaluation Report
Concrete Recycling Facility	Stephen Bantillo 09/06/2014	99.20%	98.98%	View Report Evaluation Report
Sheetrock Recycling	Stephen Bantillo 09/06/2014	78.58%	77.56%	View Report Evaluation Report



Const/ Demo Wastes

1985	55%	Waste Sort
2007	78%	Waste Sort
2011	83% - 86%	Waste Sorts
Jan-14	70.12%	RCI Certification
Sept-15	73.25%	RCI Certification

2013 Diversion Rate were based on all the tonnage going to the C&D Sortline, including "All the Trash loads".

Our new goal, grade all loads coming to the site. If it's Non-recyclable, its called TRASH.



Grading Loads





Load Grading

Const / Demo Waste

Diversion Rate – 77%





Load Grading

Const / Demo Waste

Diversion Rate – 77%







Load Grading

Const / Demo Waste

Diversion Rate – 77%





Trash

Grading Loads

Diversion Rate – 0%






Trash

Grading Loads

Diversion Rate -0%






Trash

Grading Loads

Diversion Rate -0%





Grading Loads

Demo <50% Recycle Diversion Rate – 50%





Grading Loads

Const/Demo 50% Recycle Diversion Rate – 50%

